



MIXING CONSOLE



MG06 MG10 MG12 MG16 MG20 MG06X MG10X MG12X MG16X MG10XU MG10XUF MG12XU MG12XUK MG16XU MG20XU

# ROAD TOUGH. STUDIO READY.





For more than a century, Yamaha has been building a legacy of superior craftsmanship and innovation exemplified in all of our products, from an unrivalled catalog of world-class musical instruments to touring-grade professional audio. Now in its third incarnation, the MG Series embodies this pursuit of design excellence, and incorporates some of the same technologies developed for use in high-end professional consoles, including studio-quality preamps, powerful digital processing, and a rugged, reliable construction.

With an intuitive, easy-to-use interface, the MG Series boasts an extensive lineup of compact mixing consoles with models ranging from six to twenty channels, suitable for a diverse range of users and applications. For installed, recording, or live music settings, the solid construction and flexible design of these consoles lets you shape your sound with confidence, continually delivering peak performance and a level of sound quality and reliability unrivalled in its class.



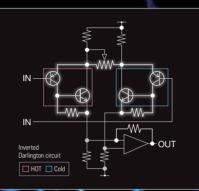


## **HEAD OF THE CLASS**

Yamaha has always strived to provide sound engineers with the purest possible signal instead of added processing or color to give it a "signature" sound, and the MG Series is no exception. Embracing this philosophy of transparent sound, these mixing consoles deliver a level of sonic purity and sound quality that is unmatched in their class.


### D-PRE Discrete Class-A Mic Preamps

This is where it all starts. Everything you do as a sound engineer is dependent on the quality of your preamps, which determines the direction your mix will take, and ultimately how good it is going to sound. MG Series mixing consoles feature Yamaha's studio-grade discrete class-A D-PRE preamps, which utilize an inverted Darlington circuit comprising two cascading transistors in a configuration that provides more power with lower impedance. Delivering fat, natural sounding bass and smooth, soaring highs, with very low distortion, D-PRE preamps possess an impressively wide frequency range that allow them to handle signal from any audio source without overly amplifying any specific elements of the sound. Having such a pure sonic platform to build on will ultimately save you time and effort by eliminating the need for excessive EQing or additional effects processing in order to "fix" your mix.



### **High Quality Sound Op-amp**

The head amp determines sound quality, and op-amp integrated circuits are one of the most important parts in the head amp circuit. MG Series mixers feature new, high-quality, custom-made MG01 op-amps that we developed in cooperation with the semiconductor manufacturer. Although many other Op-amps prioritize electrical design and efficiency, we worked directly with the semiconductor manufacturer to focus on sound quality first. MG01 op-amps feature redesigned circuitry in which even the internal components and wiring have been optimized, and use materials such as high-quality silicon wafers and copper wire to achieve superb resolution.



### Switchable Phantom Power & PAD Switch

With phantom power, MG Series consoles allow you to take full advantage of the greater frequency response and high sound quality of condenser microphones. The input channel with PAD switch accepts MIC to line level of inputs, PAD Switch attenuates high input signals that often accompany mic'ed instruments during performance, avoiding the clipping that can seriously affect your mix.





ו



## **OUR MIXER. YOUR SOUND.**

When was the last time you heard guitar without EQ or a completely unprocessed vocal on one of your favorite songs? Probably never. Yamaha mixers are famous for their flat response and sonic purity, but it often takes more than a perfectly-captured instrumental performance or vocal to achieve a professional-sounding mix. Equipped with some of the same state-of-the-art functionality featured on Yamaha's high-end consoles, the MG Series gives you the tools you need to produce high quality sound that is uniquely your own.

## 1-knob Compressors

Compression plays an essential role in just about any recording or sound reinforcement environment by altering the level of dynamics of an audio signal when you need livelier guitars, punchier bass lines, a tighter snare, or a cleaner vocal sound. However, it can take countless hours to master the complexities of even the most basic outboard compression units and use them effectively. Originally a Yamaha innovation, 1-knob compressors are now an industry standard that gives you instant access to optimized compression settings via a single rotary control.



## EQ and High-pass Filters

There's nothing more useful than reliable equalization when you need nuanced management of your tone. The MG Series benefits from Yamaha's unparalleled experience in designing pro audio gear, featuring 3-band equalizers on all mono channels for precise control of your sound. High-pass filter allows you to eliminate unwanted low-frequency noise, for a smoother, cleaner mix.

## AUX / Effect Sends / Group

MG Series mixers feature up to AUX sends for expanding your sound reinforcement or recording setup, allowing you to incorporate additional effects, output to external recording devices, or feed to a monitoring system. Master send controls are also provided. The MG06 / 06X, MG10 / 10XU / 10XUF and MG12XUK have a single stereo bus. All other models additionally feature one or two stereo group buses and outputs that can be used for convenient channel grouping. Assign switches for the stereo and group buses are located next to each channel fader.

## Built-in SPX Digital Effects

For musical and non-musical applications alike, effects processing adds polish and professionalism to the mix. The MG X / XU models features Yamaha's acclaimed SPX digital multi-effect processor, offering a comprehensive suite of 24 editable digital effects perfect for enhancing your mix, whether adding depth to a speaking engagement or breathing new color and atmosphere into a live band performance. In particular, the high-quality reverb and delay expand the spatial quality of the sound with remarkable realism and naturalness. You can even connect an optional FC5 foot switch for effect on / off control. (MG10X / MG10XU / MG10XUF / MG12X / MG12XU / MG12XUK / MG16X / MG16XU / MG20XU)

#### [MG10X / MG10XU / MG10XUF / MG12X / MG12XU / MG12XUK / MG16X / MG16XU / MG20XU]

		/ manoxer /	inc		/ 11012/(01( / 1			/ 111020/00]
No.	Program	Parameter	No.	Program	Parameter	No.	Program	Parameter
1	REV HALL 1	Reverb Time	9	EARLY REF	Room Size	17	CHORUS 1	LFO* Freq
2	REV HALL 2	Reverb Time	10	GATE REV	Room Size	18	CHORUS 2	LFO* Freq
3	REV ROOM 1	Reverb Time	11	SINGLE DLY	Delay Time	19	SYMPHONIC	LFO* Freq
4	REV ROOM 2	Reverb Time	12	DELAY	Delay Time	20	TREMOLO	LFO* Freq
5	REV STAGE 1	Reverb Time	13	VOCAL ECHO	Delay Time	21	AUTO WAH	LFO* Freq
6	REV STAGE 2	Reverb Time	14	KARAOKE	Delay Time	22	RADIO VOICE	Cutoff Offset
7	REV PLATE	Reverb Time	15	PHASER	LFO* Freq	23	DISTORTION	Drive
8	DRUM AMB	Reverb Time	16	FLANGER	LFO* Freq	24	PITCH CHANGE	Pitch

WORK features six SPX effects (REVERB HALL / ROOM / PLATE, DELAY SHORT / LONG / VO.ECHO), which are not editable. \*\*LFO\* stands for Low Frequency Oscillator. An LFO is normally used to periodically modulate another signal, using different waveform shapes and modulation speeds.

## A variety of input / output connectors

All models feature high-quality Neutrik<sup>™</sup> balanced XLR connectors on mono microphone/line channels and XLR equipped stereo channels. Each of the mono inputs is equipped with combo jack and accepts both MIC and LINE level signals. Two of the stereo inputs are equipped with XLR and two phone connectors with XLR accepting MIC level signals while two phone connectors accepting LINE level signals and can be used either mono or stereo. (except for MG10 / 10X / 10XU / 10XUF / 12XUK) The function of another two stereo channel vary depending on model: With MG20 / 20XU, XLR accepts MIC level signal and two RCA connectors accepts LINE level signals and can be used either mono or stereo. With MG12 / 12X / 12XU and MG16 / 16X / 16XU, two phone connectors accept LINE level signals as stereo. Additionally, each of the stereo channel features 2TR in (RCA connectors) and can be used as independent input from external audio sources such as CDs. MG10 / 10X / 10XU / 10XUF and MG12XUK are equipped with additional stereo channel with a pair of phone jack that accepts LINE levels. With XU models, any incoming source that are sent via USB can be assigned to one of the stereo channel. In addition to the main stereo outputs (XLR L/ R, TRS phone L/R), MG Series mixing consoles are equipped with a comprehensive suite of output connectors, including GROUP OUT (TRS phone), AUX/FX OUT (TRS phone), MONI-TOR OUT (TRS phone L/R), and HEADPHONE OUT (stereo phone) connectors, allowing master outputs to be chosen to suit specific applications such as monitoring or mastering.

## LED level metering

Easy-to-read LED level metering allows output levels to be monitored with precision.

## **BUILT TO LAST**

For gigging, recording, and installed applications alike, your console can be subjected to a wide range of environmental conditions and hazards, Excessive humidity, unstable power supplies, and the rigors of road travel in general can take a serious toll on a mixing console, often causing expensive, time-consuming repairs, and reducing its lifespan. The MG Series has been redesigned with an emphasis on durability, incorporating practical features that offer greater flexibility while ensuring peak performance for many years to come.



### **Metal Chassis**

Built to last, MG Series mixers feature a rugged, impact-resistant, powder-coated metal chassis, offering an unrivalled level of durability. With a sleek design contoured for optimal convection cooling, the internal layout separates the power supply from the analog circuitry for superior noise reduction, and further extends the life of the components inside. To further ensure reliable performance, knob control placement above the surface of the chassis diverts any impact or pressure on the knobs to the chassis itself and not the circuit board or components underneath.



Internal Universal Power Supply
 (MG12 / MG12X / MG12XU / MG16 / MG16X / MG16XU / MG20 / MG20XU)

Thanks to a highly-efficient internal universal power supply, MG Series consoles offer worry-free operation in any region around the globe-even in environments prone to potentially damaging power fluctuations. An internal power supply also simplifies rack mounting of the console for installed applications, eliminating the need for a bulky adapter or additional connections.





### **Rack Mount Kit Included**

(MG16 / MG16X / MG16XU / MG20 / MG20XU)

Easily adaptable to a diverse range of installed and portable applications, the 16- and 20- channel models of the MG Series included rack ears, giving you the option of a rack-mounted or desk-top configuration. Extremely durable, their sleek design makes safe, stable placement of your console hassle-free, keeping setup time and effort to a minimum.



### **XLR connector**

The main stereo outputs feature XLR type connectors that lock to prevent accidental disconnection. Rugged and dependable, these professional connectors ensure providing stable signal transmission even in the most demanding environments.





(MG12 / MG12X / MG12XU)

Mic Stand Adaptor BMS-10A (MG06 / MG06X / MG10 / MG10X / MG10XU)







Foot Switch FC5 (MG10X / MG10XU / MG10XUF / MG12X / MG12XU / MG12XUK / MG16X / MG16XU / MG20XU)

## CREATE, RECORD... LISTEN

The MG XU models feature the same digital connectivity that is used to streamline the recording process on Yamaha's professional-level mixing consoles. Take advantage of state-of-the-art digital technology that makes it easier than ever to plug-in, play, record, and then listen to your creations. \*

12 12

### 24-bit /192kHz 2-in / 2-out USB Audio Interface Function

The MG XU models feature flexible digital connectivity for quick and easy high-resolution playback of digital content. Simply connect to your PC via USB, or to your iPhone / iPad (2 or later) using Apple's Camera Connection Kit / Lightning to USB Camera Adapter. The USB protocol uses asynchronous data transfer. Audio data is transferred based on highly precise audio clock signal from the MG, for high quality recording and playback. You can view the latest operating environment at the Yamaha Pro Audio website (URL below). https://www.yamaha.com/mixers/

 $\leftarrow$ 

24·bit/**192**кн

### MG Rec & Play

The MG Rec & Play software application enables high-quality recording, as well as fast and easy playback of songs and sound effects, by simply connecting your iPhone/iPad to any MG XU models. This intuitive application can be used for a wide range of purposes such as recording songwriting sessions, band rehearsals, and live gigs, or providing background music or sound effects for live concert or entertainment events, or parties.

\* Apple, iPhone, iPad, Camera Connection Kit, and Lightning to USB Camera Adapter are trademarks of Apple Inc., registered in the U.S. and other countries All other product and company names are <sup>™</sup> and/or ® of their respective holders. All rights reserved.





### Cubase AI

MG XU models are bundled with Downloadable Steinberg's Cubase AI software. As one of the most advanced, comprehensive DAW suites available, Steinberg's Cubase has led the charge, providing users with a powerful and flexible platform for music production. Cubase AI offers these same core technologies and interface that have won Cubase worldwide acclaim.

### **Cubasis LE**

"Cubasis LE" is available in the App Store. You just need to connect your iPad to MG XU models to make it work. Cubasis LE is the compact version of Steinberg's streamlined, multitouch sequencer for the iPad, providing the same look and feel of its bigger brother Cubasis. Specially designed for quick and easy operation, Cubasis LE makes recording, editing and mixing a breeze. Cubasis LE places touch-intuitive production tools in your hands, opening a new world of possibilities for your creativity.



## **CUBASE AI**



## **CUBASIS LE**



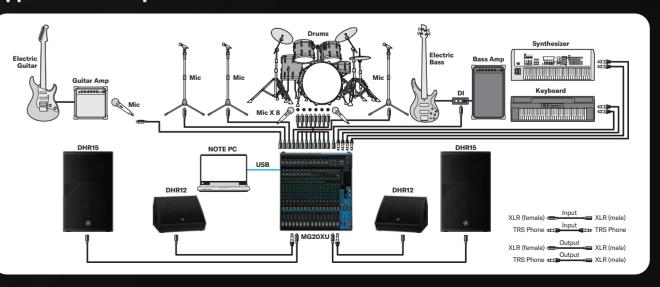
## MIXING CONSOLE MISSING CONSOLE

MG06 MG10 MG12 MG16 MG20 MG06X MG10X MG10XU MG10XUF MG12X MG12XU MG12XUK MG16X MG16XU MG20XU

The new MG Series offers a comprehensive lineup of consoles suitable for a wide range of mixing environment. The versatile lineup includes variety of channel configurations, as well as models equipped with SPX effects processors and USB audio interface geared towards live performance and recording, perfect for any application from monitor mixes to seminars to front of house sound reinforcement in smaller venues.



## Application example



### Primary differences among XU / X / Standard models

	XU models	X models	Standard models
D-PRE (Discrete Class-A Mic Preamps)	Yes	Yes	Yes
1-knob compressors	Yes	Yes	Yes
High-grade effects	Yes	Yes	No
USB interface	Yes	No	No
Lineup	MG20XU, MG16XU, MG12XU, MG12XUK, MG10XU, MG10XUF	MG16X, MG12X, MG10X, MG06X	MG20, MG16, MG12, MG10, MG06
Color of master block	Blue	Grey (MG06X is blue)	Blue

## **XU MODELS**

For a more precise control and enhancement of your sound, XU models of the MG Series come equipped with a suite of Yamaha's renowned SPX effects, Featuring high-resolution Chorus, Flanger, Distortions, Reverb and Delay, all with editable parameters, these are the same multi-effects processors used on Yamaha's high-end mixing consoles, giving you the tools you need to elevate your mixes to a higher plane.







8= 8= 8= 8=

"D-PRE" mic preamps with an inverted Darlington circuit

Works with the iPad (2 or later) through the Apple iPad

Includes Cubase AI DAW software download version

PAD switch on mono input
+48V phantom power

Camera Connection Kit / Lightning to USB Camera Adapter

Max. 4 Mic / 10 Line Inputs (4 mono + 3 stereo)

• High-grade effects: SPX with 24 programs

• Cubasis LE for iPad available at App Store

XLR balanced outputs
Metal chassis

• 24-bit / 192kHz 2in / 2out USB Audio functions

**10-Channel Mixing Console** 

• 1 Stereo Bus • 1 AUX (incl. FX)

1-Knob compressors

000

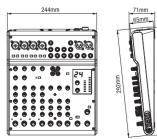
0000

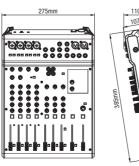
0



#### **10-Channel Mixing Console**

- Max. 4 Mic / 10 Line Inputs (4 mono + 3 stereo)
- 1 Stereo Bus 1 AUX (incl. FX)
- "D-PRE" mic preamps with an inverted Darlington circuit
- I-Knob compressors
- High-grade effects: SPX with 24 programs
- 24-bit / 192kHz 2in / 2out USB Audio functions
- Works with the iPad (2 or later) through the Apple iPad
- Camera Connection Kit / Lightning to USB Camera Adapter Includes Cubase AI DAW software download version
- Cubasis LE for iPad available at App Store
- PAD switch on mono input
   +48V phantom power
- XLR balanced outputs
   Metal chassis





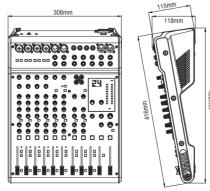






#### 12-Channel Mixing Console

- Max. 6 Mic / 12 Line Inputs (4 mono + 4 stereo)
- 2 GROUP Buses + 1 Stereo Bus 2 AUX (incl. FX)
- "D-PRE" mic preamps with an inverted Darlington circuit
- I-Knob compressors
- High-grade effects: SPX with 24 programs
- 24-bit / 192kHz 2in / 2out USB Audio functions
- Works with the iPad (2 or later) through the Apple iPad Camera Connection Kit / Lightning to USB Camera Adapter
- Includes Cubase AI DAW software download version
- Cubasis LE for iPad available at App Store
- PAD switch on mono inputs
   +48V phantom power
- XLR balanced outputs
- Internal universal power supply for world-wide use
- Optional Rack Mount Kit RK-MG12 Available
   Metal chassis







#### **12-Channel Mixing Console**

 Max. 6 Mic / 12 Line Inputs (6 mono + 3 stereo) • 1 Stereo Bus • 1 AUX (incl. FX) • "D-PRE" mic preamps with an inverted Darlington circuit

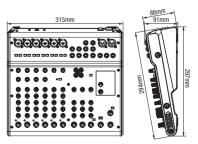
I-Knob compressors • High-grade effects: SPX with 24 programs

• 24-bit / 192kHz 2in / 2out USB Audio functions

• Works with the iPad (2 or later) through the Apple iPad Camera

 Connection Kit / Lightning to USB Camera Adapter Includes Cubase AI DAW software download version • Cubasis LE for iPad available at App Store

• PAD switch on mono inputs • +48V phantom power • XLR balanced outputs • Metal chassis

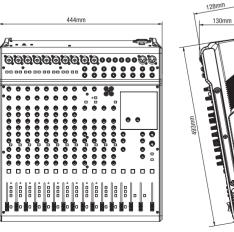






#### 16-Channel Mixing Console

- Max. 10 Mic / 16 Line Inputs (8 mono + 4 stereo)
- 4 GROUP Buses + 1 Stereo Bus 4 AUX (incl. FX)
- "D-PRE" mic preamps with an inverted Darlington circuit
- I-Knob compressors
- High-grade effects: SPX with 24 programs
- 24-bit/192kHz 2in/2out USB Audio functions
- Works with the iPad (2 or later) through the Apple iPad Camera Connection Kit / Lightning to USB Camera Adapter
- Includes Cubase AI DAW software download version
- Cubasis LE for iPad available at App Store
- PAD switch on mono inputs
   +48V phantom power
- XLR balanced outputs
- Internal universal power supply for world-wide use
- Rack Mount Kit Included
   Metal chassis





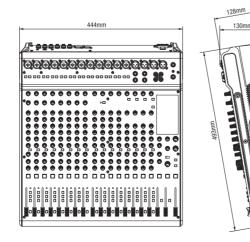


#### **20-Channel Mixing Console**

- Max. 16 Mic / 20 Line Inputs (12 mono + 4 stereo)
- 4 GROUP Buses + 1 Stereo Bus 4 AUX (incl. FX)
- "D-PRE" mic preamps with an inverted Darlington circuit
- 1-Knob compressors
- High-grade effects: SPX with 24 programs
- 24-bit/192kHz 2in/2out USB Audio functions
- Works with the iPad (2 or later) through the Apple iPad Camera Connection Kit / Lightning to USB Camera Adapter

130m

- Includes Cubase AI DAW software download version
- Cubasis LE for iPad available at App Store
- PAD switch on mono inputs
   +48V phantom power XLR balanced outputs
- Internal universal power supply for world-wide use
- Rack Mount Kit Included Metal chassis





## **X MODELS**

As same as XU models, X models have SPX effects. Not to mention live session, but also installation cases like conference rooms, banquet halls and weddings, users can have wide range of use.









#### **10-Channel Mixing Console**

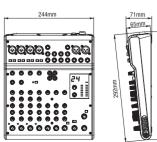
- Max. 4 Mic / 10 Line Inputs (4 mono + 3 stereo)
- 1 Stereo Bus 1 AUX (incl. FX)
- "D-PRE" mic preamps with an inverted Darlington circuit
- I-Knob compressors
- High-grade effects: SPX with 24 programs
- PAD switch on mono inputs +48V phantom power • XLR balanced outputs • Metal chassis
- 2 GROUP Buses + 1 Stereo Bus 2 AUX (incl. FX)

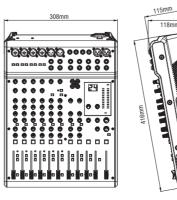
**12-Channel Mixing Console** 

- "D-PRE" mic preamps with an inverted Darlington circuit
- I-Knob compressors
- High-grade effects: SPX with 24 programs

Max. 6 Mic / 12 Line Inputs (4 mono + 4 stereo)

- PAD switch on mono inputs
   +48V phantom power XLR balanced outputs
- Internal universal power supply for world-wide use • Optional Rack Mount Kit RK-MG12 Available
- Metal chassis

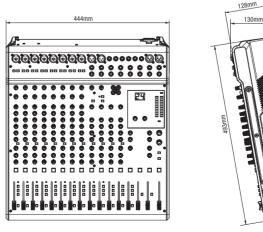






#### **16-Channel Mixing Console**

- Max. 10 Mic / 16 Line Inputs (8 mono + 4 stereo)
- 4 GROUP Buses + 1 Stereo Bus 4 AUX (incl. FX)
- "D-PRE" mic preamps with an inverted Darlington circuit
- 1-Knob compressors
- High-grade effects: SPX with 24 programs
- PAD switch on mono inputs
- +48V phantom power XLR balanced outputs
- Internal universal power supply for world-wide use
- Rack Mount Kit Included
   Metal chassis



17



## **STANDARD MODELS**

The third generation of the acclaimed MG Series, these compact mixing consoles focus on delivering high guality sound for a diverse range of mixing environments. With the same mic preamps as our high-end professional mixers, the MG Series provides serious sound with the reliability and performance this series is renowned for.







-	-	÷.	-				
			Ċ,	ō	ō	0 0	QQ
				Õ	0	ē ē	
							<b>Э</b> YAMAHA
•	•	•	2	.0	0		
۲	۲				•		
é	é	é.	ø	ò	ò	•	
•	•	٠	۰				
•		۰	۰	ė	ø	•	
	•	٠	•	٠	•	•	0
ø	ø	ø	0		ø	•	•
						•	0

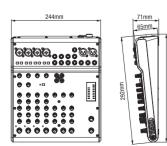


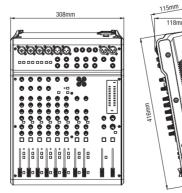
#### **10-Channel Mixing Console**

- Max. 4 Mic / 10 Line Inputs (4 mono + 3 stereo)
- 1 Stereo Bus 1 AUX (incl. FX)
- "D-PRE" mic preamps with an inverted Darlington circuit
- 1-Knob compressors PAD switch on mono inputs
- +48V phantom power XLR balanced outputs
- Metal chassis

#### 12-Channel Mixing Console

- Max. 6 Mic / 12 Line Inputs (4 mono + 4 stereo)
- 2 GROUP Buses + 1 Stereo Bus
  2 AUX (incl. FX)
- "D-PRE" mic preamps with an inverted Darlington circuit
- 1-Knob compressors
   PAD switch on mono inputs
- +48V phantom power XLR balanced outputs
- Internal universal power supply for world-wide use
- Optional Rack Mount Kit RK-MG12 Available
- Metal chassis



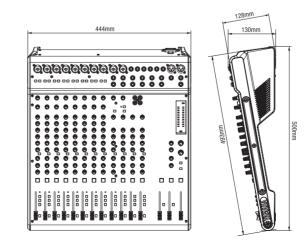






#### **16-Channel Mixing Console**

- Max. 10 Mic / 16 Line Inputs (8 mono + 4 stereo)
- 4 GROUP Buses + 1 Stereo Bus
  4 AUX (incl. FX)
- "D-PRE" mic preamps with an inverted Darlington circuit
- 1-Knob compressors
   PAD switch on mono inputs
- +48V phantom power XLR balanced outputs
- Internal universal power supply for world-wide use
- Rack Mount Kit Included
  Metal chassis

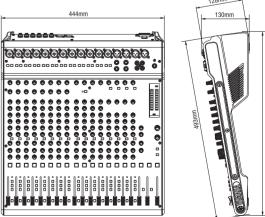


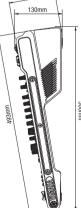




#### **20-Channel Mixing Console**

 Max. 16 Mic / 20 Line Inputs (12 mono + 4 stereo) • 4 GROUP Buses + 1 Stereo Bus • 4 AUX (incl. FX) • "D-PRE" mic preamps with an inverted Darlington circuit • 1-Knob compressors • PAD switch on mono inputs • +48V phantom power • XLR balanced outputs Internal universal power supply for world-wide use Rack Mount Kit Included
Metal chassis





## **MG06X / MG06**

MG06X



#### 6-Channel Mixing Console

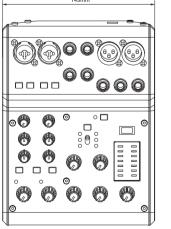
- Max. 2 Mic / 6 Line Inputs (2 mono + 2 stereo)
- 1 Stereo Bus
- "D-PRE" mic preamps with an inverted Darlington circuit
  High-grade effects: SPX with 6 programs
- XLR balanced outputs PAD switch on mono inputs • +48V phantom power • Metal chassis

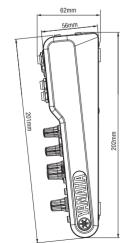


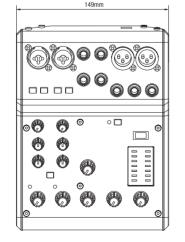


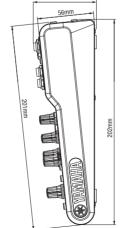
#### 6-Channel Mixing Console

- Max. 2 Mic / 6 Line Inputs (2 mono + 2 stereo)
- 1 Stereo Bus
  "D-PRE" mic preamps with an inverted Darlington circuit XLR balanced outputs
- PAD switch on mono inputs +48V phantom power Metal chassis











## **MG SERIES SPECIFICATIONS**

## **General Specifications**

		MG20XU	MG20	MG16XU	MG16X	MG16	MG12XU	MG12XUK	MG12X	MG12	MG10XU	MG10XUF	MG10X	MG10	MG06X	MG06
Frequency Response	Input to STEREO OUT	+0.5 dB/-1.5	dB (20 Hz to 48	kHz), refer to the	nominal outpu	t level @ 1 kHz,	GAIN knob: Min	+0.5 dB/-1.0 dB (20 Hz to 48 kHz), refer to the nominal output level @1 kHz, GAIN knob: Min		Hz to 48 kHz), refer to el @ 1 kHz, GAIN knob: Min	+0.5 dB/-1.0 dB (20 Hz to 48 kHz), refer to the nominal output level @1 kHz, GAIN knob: Min	+0.5 dB/-1.5 dB (20 Hz to 48 kHz), refer to the nominal output level @ 1 kHz, GAIN knob: Min		z to 48 kHz), refer to the @1 kHz, GAIN knob: Min	+0.5 dB/-0.5 dB (20 Hz nominal output level @	
Fotal harmonic	Input to STEREO OUT		0.03 % @	+14 dBu (20 Hz to	20 kHz), GAII	N knob: Min		0.02 % @ +14 dBu (20 Hz to 20 kHz), GAIN knob: Min		u (20 Hz to 20 kHz), knob: Min	0.02 % @ +14 dBu (20 Hz to 20kHz), GAIN knob: Min	0.03 % @ +14 dBu (20 Hz to 20kHz), GAIN knob: Min		u (20 Hz to 20kHz), mob: Min	0.01 % @ +8 dBu ( GAIN kn	
distortion (THD+N)			0.00	)5 % @ +24 dBu (1	Hz), GAIN kno	ob: Min		0.003 % @ +24 dBu (1kHz), GAIN knob: Min	0.005 % @ +24 dBu	(1kHz), GAIN knob: Min	0.003 % @ +24 dBu (1kHz), GAIN knob: Min	0.005 % @ +24 dBu (1kHz), GAIN knob: Min	0.003 % @ +24 dBu	(1kHz), GAIN knob: Min	0.003 % @ +24 dBu (1	kHz), GAIN knob: M
Hum&Noise *1	Equivalent Input Noise		-12	28 dBu (Mono Inp	ıt Channel, Rs	: 150 Ω, GAIN ki	nob: Max)	(			,	(Mono Input Channe	el, Rs: 150 Ω, GAIN k	nob: Max)		
20 Hz to 20 kHz)	Residual Output Noise		-102 dBu	(STEREO OUT, ST	EREO master	fader: Min)		-102 dBu (STEREO OUT, STEREO LEVEL knob: Min)		STEREO OUT, ster fader: Min)		-102 dBu (STEREO OUT, STEREO master fader Min)	-102	dBu (STEREO OUT, S	STEREO LEVEL knob:	Min)
Crosstalk(1 kHz) *2				-78	dB			-83 dB		8 dB	STEREO LEVEL knob: Min) STEREO master fader: Min) -102 dBu (STEREO OOT, - -83 dB			-88	dB	
	Mono [MIC/LINE]	1	12		8		4	6				1			2	
nput channels	Mono/Stereo [MIC/LINE]		4			2	1	0		2				0		
	Stereo [LINE]	0 2				3		2			3		2	2		
	STEREO OUT			1	2			1			1	2	2			
	MONITOR OUT				1							1			C	)
Output channels	PHONES				1								1		1	
	AUX SEND			4			2	1		2		1			C	)
	GROUP OUT	4 2				2	0		2				0	1		
	STEREO				1			1			1		1			
Bus	GROUP			4			2	0		2				0		
	AUX	4 (incl. FX)	4	4 (incl	. FX)	4	2 (incl. FX)	1 (incl. FX)	2 (incl. FX)	2		1 (incl. FX)		1	C	)
	PAD (Mono)				26 dB	1					1	26	dB			
	HPF (Mono, Mono/Stereo)	o) 80 Hz, 12 dB/oct (Mono/Stereo: MIC only)					80 Hz, 12 dB/oct (Mono)		12 dB/oct reo: MIC only)				B/oct (Mono)			
anut Channal	COMP (Mono)	1-	-knob compress	or (Gain/Threshol B to 7 dB Attack ti	d/Ratio) Thres	hold: +22 dBu t	o -8 dBu, Ratio: 1:1 time: approx. 300	1 to 4:1, ) msec		nob compressor (Gai utput level: 0 dB to 7 d					-	
put Channel unction	HIGH					icy: 10 kHz shel						n: +15 dB/-15 dB, Fre				
difetion	EQ MID	Gain: +		requency: Mono 2 ereo 2.5 kHz peak	50 Hz – 5 kHz		Gain: +	+15 dB/-15 dB, r: 2.5 kHz peaking		Gai	in: +15 dB/-15 dB, Fre	. ,		3	_	
	LOW				0	cy: 100 Hz shel	1,				Gai	n: +15 dB/-15 dB, Fre	quency: 100 Hz she	lving		
	PEAK LED (Mono)		LED	turns on when po	st EQ signal re	eaches 3 dB bel	ow clipping				LED turns	on when post EQ sig	nal reaches 3 dB be	low clipping		
∟evel Meter	Pre Monitor LEVEL	2x12 -s	segment LED me	ter [PEAK, +10, +6	6, +3, 0, -3, -6,	-10, -15, -20, -2	5, -30 dB]	2 x 7 -segment LED meter [PEAK, +10, +6, 0, -6, -10, -20 dB]		meter [PEAK, +10, +6, 15, -20, -25, -30 dB]	2 x 7 -seg	ment LED meter [PE	AK, +10, +6, 0, -6, - <sup>-</sup>	10, -20 dB]	2 x 7 -segmer [PEAK, +6, +3, 0	
nternal Digital Effect XU Models)	SPX algorithm	• 24 programs	_	24 prog	irams	_	24 r	programs	• 24 programs	-		• 24 programs		-	• 6 programs	
JSB Audio 2 IN / 2 OUT	T 24bit / 192kHz	•	_	•	Junio	_		•	2 i programo	_					_ oprogramo	
Phantom Power Voltage					+48 V							+4	8 V			
Power Requirements				AC 100 – 240				May vary depending on region (120/60Hz, 220V/60Hz, 220V/50Hz, 230V/50Hz, 240V/50Hz)	AC 100 - 24	0 V, 50/60 Hz	Мау у			V/60 Hz, 220V/50 Hz	z, 230V/50 Hz, 240V/5	0 Hz)
Power Supply adapter	r			-				PA-10 (AC 38 VCT, 0.62 A, Cable length = 3.6 m) or equivalent recomm- ended by Yamaha		-	PA-1	0 (AC 38 VCT, 0.62 A equivalent recomn		m) or	PA-130 (DC12 V/1.0 A, Cable MU18 (DC12 V/1.5 A, Cable & 50 Hz/60 Hz or equivalent	length = 1.5 m), 100 V-240
Power Consumption		36	6 W		30 W		22 W	22.9 W	2	2 W		22.9	9 W		12	W
Dimensions (W x H x D)						8 mm x 422 mm I.6" x 16.6")	244 mm x 71 mm x 294 mm (9.6"x 2.8"x 11.6")	275 mm × 110 mm × 390 mm (10.8"x4.3"x15.4")		mm x 294 mm .8"x 11.6")	149 mm x 62 n (5.9"x 2.4					
Net Weight		7,1 kg (15,7 lbs)	6.9 kg (15.2 lbs.)	6.8 kg (1	5.0 lbs.)	6.6 ka (14 6 lbs	x 16.6")	) 3.0 kg (6.62 lbs.)	4.2 kg (9.3 lbs.)	4.0 kg (8.8 lbs.)	2.1 kg (4.63 lbs.)	3.3 kg (7.3 lbs.)	2.1 kg (4.63 lbs.)	1.9 kg (4.19 lbs.)	0.9 kg (1	.98 lbs.)
tot Hoight	Rack-mount kit		5.0 kg (10.2 105.)	•		0.0 1.9 (17.0 103	, 1.2 kg (0.0 103.)		1.2 kg (0.0 ib3.)	1.0 kg (0.0 ib3.)		5.6 kg (1.6 ib3.)		1.0 1.9 (7.10 103.)	0.0 kg (1	
ncluded Accessory	Cubase Al Download Information	•	_	•		_		•		_		•			_	
	Others		Owner's Ma	nual, Technical Sp	ecifications, A	AC power cord		Owner's Manual, Technical Specifications, AC Adapter		chnical Specifications, wer cord		Owner	's Manual, Technica	l Specifications, AC A	Adapter	
		Foot Switch:		Foot Swit	- k. 505	_	Rack-mount kit: RK-MG12,	Foot Switch: FC5	Rack-mount kit: RK-MG12,	Rack-mount kit:	Mic Stand Adaptor: BMS10A,	Foot Switch: FC5	Mic Stand Adaptor: BMS10A,		Stand Adaptor: BMS-	10.4

0 dBu = 0.775 Vrms Output impedance of signal generator (Rs) = 150Ω All level controls are nominal if not specified.  $^{*\!1}$  Noise is measured with A-weighting filter.  $^{*\!2}$  Crosstalk is measured with 1 kHz band pass filter.

Technical	echnical Specifications, AC Adapter								
Adaptor: DA, ch: FC5	Mic Stand Adaptor: BMS-10A								

#### MG20XU / MG20 Analog Input Characteristics

Input	PAD	GAIN Trim	Actual Load	For Use With		Input level		Connector	
Jacks	26 dB	Position	Impedance	Nominal	Sensitivity *1	Nominal	Max. before clip	Connector	
	OFF	+64 dB			-80 dBu (0.077 mV)	-60 dBu (0.775 mV)	-40 dBu (7.75 mV)		
MIC/ LINE	UFF	+20 dB	3kQ	50-600Ω Mics/	-36 dBu (12. 3 mV)	-16 dBu (122.8 mV)	+4 dBu (1.228 V)	Combo jack*2 (Balanced)	
1 – 12	ON	+38 dB	3852	Lines	-54 dBu (1.55 mV)	-34 dBu (15.46 mV)	-14 dBu (154.6 mV)		
		-6 dB			-10 dBu (245 mV)	+10 dBu (2.451 V)	+30 dBu (24.51 V)		
MIC 13/14 -		+64 dB	3kQ	50-600Ω Mic	-80 dBu (0.077 mV)	-60 dBu (0.775 mV)	-40 dBu (7.75 mV)	XLR-3-31 *3	
19/20	_	+20 dB	3832		-36 dBu (12. 3 mV)	-16 dBu (122.8 mV)	+4 dBu (1.228 V)	(Balanced)	
LINE 13/14 -		+38 dB	10kQ	600Ω	-54 dBu (1.55 mV)	-34 dBu (15.46 mV)	-14 dBu (154.6 mV)	Phone jack *5	
15/16	_	-6 dB	10.632	Lines	-10 dBu (245 mV)	+10 dBu (2.451 V)	+30 dBu (24.51 V)	(Unbalanced)	
LINE 17/18 -		+38 dB	10kQ	600Ω	-54 dBu (1.55 mV)	-34 dBu (15.46 mV)	-14 dBu (154.6 mV)	RCA Pin	
19/20		-6 dB	1082	Lines	-10 dBu (245 mV)	+10 dBu (2.451 V)	+30 dBu (24.51 V)	(Unbalanced)	

#### MG20XU / MG20 Analog Output Characteristics

Output Terminals	Actual Source	For Use With	Outpu	Connector	
Output Terminais	Impedance	Nominal	Nominal	Max. before clip	Connector
STEREO OUT [L, R]	75Ω	600Ω Lines	+4 dBu (1.228 V)	+24 dBu (12.28 V)	XLR-3-32 *3 Phone jack *4 (Balanced)
MONITOR OUT [L, R] GROUP OUT [1 - 4] AUX SEND [1 - 4]	150Ω	10kΩ Lines	+4 dBu (1.228 V)	+20 dBu (7.750 V)	Phone jack *4 (Impedance Balanced)
PHONES	110Ω	40Ω Phones	3 mW + 3 mW	100 mW + 100 mW	Stereo phone jack

#### MG16XU / MG16X / MG16 Analog Input Characteristics

	PAD		Actual	For Use		Input level			
Input Jacks	26 dB	GAIN Trim Position	Load Imped- ance	With Nominal	Sensitivity *1	Nominal	Max. be- fore clip	Connector	
	OFF	+64 dB			-80 dBu (0.077 mV)	-60 dBu (0.775 mV)	-40 dBu (7.75 mV)		
MIC/		+20 dB	3kQ	50-600Ω Mics/	-36 dBu (12. 3 mV)	-16 dBu (122.8 mV)	+4 dBu (1.228 V)	Combo jack *2 (Balanced)	
1 – 8	ON	+38 dB	3852	Lines	-54 dBu (1.55 mV)	-34 dBu (15.46 mV)	-14 dBu (154.6 mV)		
		-6 dB			-10 dBu (245 mV)	+10 dBu (2.451 V)	+30 dBu (24.51 V)		
MIC 9/10,		+64 dB	3kΩ	50-600Ω Mic	-80 dBu (0.077 mV)	-60 dBu (0.775 mV)	-40 dBu (7.75 mV)	XLR-3-31*3	
9/10, 11/12	_	+20 dB	3852		-36 dBu (12. 3 mV)	-16 dBu (122.8 mV)	+4 dBu (1.228 V)	(Balanced)	
LINE 9/10,	_	+38 dB	10kQ	600Ω	-54 dBu (1.55 mV)	-34 dBu (15.46 mV)	-14 dBu (154.6 mV)	Phone jack *5	
9/10, 11/12		-6 dB	10.632	Lines	-10 dBu (245 mV)	+10 dBu (2.451 V)	+30 dBu (24.51 V)	(Unbal- anced)	
LINE 13/14 - 15/16	-	-	10kΩ	600Ω Lines	-30 dBu (24.5 mV)	-10 dBu (245 mV)	+10 dBu (2.45 V)	Phone jack *5 RCA Pin (Unbalanced)	

#### MG16XU / MG16X / MG16 Analog Output Characteristics

0.1.17	Actual	For Use With	Outpu	0	
Output Terminals	Source Impedance	Nominal	Nominal	Max. before clip	Connector
STEREO OUT [L, R]	75Ω	600Ω Lines	+4 dBu (1.228 V)	+24 dBu (12.28 V)	XLR-3-32 *3 Phone jack *5 (Balanced)
MONITOR OUT [L, R] GROUP OUT [1 - 4] AUX SEND [1 - 4]	150Ω	10kΩ Lines	+4 dBu (1.228 V)	+20 dBu (7.750 V)	Phone jack *4 (Impedance Balanced)
PHONES	110Ω	40Ω Phones	3 mW + 3 mW	100 mW + 100 mW	Stereo phone iack

#### Digital Input / Output Characteristics (XU Models)

Output Terminals	Format Data Length		Fs	Connector
USB	USB Audio Class 2.0	16 / 24bit	44.1 kHz, 48 kHz, 88.2 kHz, 96 kHz, 176.4kHz, 192 kHz	USB Standard- B

#### MG12XU / MG12X / MG12 Analog Input Characteristics

						•		
Input	PAD	GAIN Trim		For Use With		Input level		Connector
Jacks	26 dB	Position	Impedance	Nominal	Sensitivity*1	Nominal	Max. before clip	Connector
	OFF	+64 dB			-80 dBu (0.077 mV)	-60 dBu (0.775 mV)	-40 dBu (7.75 mV)	
MIC/ LINE		+20 dB	3kΩ	50-600Ω	-36 dBu (12.3 mV)	-16 dBu (122.8 mV)	+4 dBu (1.228 V)	Combo jack*2 (Balanced)
1 – 4	ON	+38 dB	3852	Mics/ Lines	-54 dBu (1.55 mV)	-34 dBu (15.46 mV)	-14 dBu (154.6 mV)	
		-6 dB			-10 dBu (245 mV)	+10 dBu (2.451 V)	+30 dBu (24.51 V)	
MIC		+64 dB	3kΩ	50-600Ω Mic	-80 dBu (0.077 mV)	-60 dBu (0.775 mV)	-40 dBu (7.75 mV)	XLR-3-31 *3 (Balanced)
5/6, 7/8	_	+20 dB			-36 dBu (12. 3 mV)	-16 dBu (122.8 mV)	+4 dBu (1.228 V)	
LINE		+38 dB	10kΩ	600Ω	-54 dBu (1.55 mV)	-34 dBu (15.46 mV)	-14 dBu (154.6 mV)	Phone jack
5/6, 7/8		-6 dB	IUKS	Lines	-10 dBu (245 mV)	+10 dBu (2.451 V)	+30 dBu (24.51 V)	"5 (Unbalanced)
LINE 9/10	-	-	10kΩ	600Ω Lines	-30 dBu (24.5 mV)	-10 dBu (245 mV)	+10 dBu (2.45 V)	Phone jack *5 RCA Pin (Unbalanced)

#### MG12XU / MG12X / MG12 Analog Output Characteristics

	Actual	For Use With	Outpu	<b>.</b> .	
Output Terminals	Source Impedance	Nominal	Nominal	Max. before clip	Connector
STEREO OUT [L, R]	75Ω	600Ω Lines	+4 dBu (1.228 V)	+24 dBu (12.28 V)	XLR-3-32 *3 Phone jack *4 (Balanced)
MONITOR OUT [L, R] GROUP OUT [1, 2] AUX SEND [1, 2]	150Ω	10kΩ Lines	+4 dBu (1.228 V)	+20 dBu (7.750 V)	Phone jack *4 (Impedance Balanced)
PHONES	110Ω	40Ω Phones	3 mW + 3 mW	100 mW + 100 mW	Stereo phone jack

#### MG12XUK Analog Input Characteristics

Input	PAD	GAIN Trim	Actual Load	For Use With		Input level		Connector
Jacks	26 dB	Position	Impedance	Nominal	Sensitivity *1	Nominal	Max. before clip	Connector
MIC/ LINE 1 - 6		+64 dB		50-600Ω Mics/ Lines	-72 dBu (0.195 mV)	-60 dBu (0.775 mV)	-40 dBu (7.75 mV)	Combo jack*2 (Balanced)
	OFF	+20 dB	3kQ		-28 dBu (30.9 mV)	-16 dBu (122.8 mV)	+4 dBu (1.228 V)	
	ON	+38 dB	ЗКΩ		-46 dBu (3.884 mV)	-34 dBu (15.46 mV)	-14 dBu (154.6 mV)	
		-6 dB			-2 dBu (615.6 mV)	+10 dBu (2.451 V)	+30 dBu (24.51 V)	
LINE 7/8, 9/10	_	-	10kΩ	600Ω Lines	-22 dBu	-10 dBu	+10 dBu	Phone jack *5 RCA Pin (Unbalanced)
LINE 11/12				Lines	(61.56 mV)	(245.1 mV) (2.451 V)	Phone jack *5 (Unbalanced)	

#### MG12XUK Analog Output Characteristics

	Actual	For Use With	Outpu	<b>.</b> .	
Output Terminals	Source Impedance	Nominal	Nominal	Max. before clip	Connector
STEREO OUT [L, R]	75Ω	600Ω Lines	+4 dBu (1.228 V)	+24 dBu (12.28 V)	XLR-3-32 *3 Phone jack *5 (Balanced)
MONITOR OUT [L, R] FX SEND	150Ω	10kΩ Lines	+4 dBu (1.228 V)	+20 dBu (7.750 V)	Phone jack *4 (Impedance Balanced)
PHONES	110Q	40Ω Phones	3 mW + 3 mW	100 mW + 100 mW	Stereo phone jack

#### MG10XU / MG10X / MG10 Analog Input Characteristics

Input	PAD	GAIN Trim	Actual Load	For Use With	Input level			Connector	
Jacks	26 dB	Position	Impedance	Nominal	Sensitivity *1	Nominal	Max. before clip	Connector	
		+64 dB			-72 dBu (0.195 mV)	-60 dBu (0.775 mV)	-40 dBu (7.75 mV)	Combo	
MIC/	OFF	+20 dB	3kQ	50-600Ω Mics/ Lines	-28 dBu (30.9 mV)	-16 dBu (122.8 mV)	+4 dBu (1.228 V)		
1 – 4		+38 dB	3852			-46 dBu (3.884 mV)	-34 dBu (15.46 mV)	-14 dBu (154.6 mV)	jack *2 (Balanced)
	ON	-6 dB			-2 dBu (615.6 mV)	+10 dBu (2.451 V)	+30 dBu (24.51 V)		
LINE 5/6, 7/8			10kQ	600Ω	-22 dBu	-10 dBu	+10 dBu	Phone jack *5 RCA Pin (Unbalanced)	
LINE 9/10	-	-	IUKS2	Lines	(61.56 mV)	(245.1 mV)	(2.451 V)	Phone jack *5 (Unbalanced)	

#### MG10XU / MG10X / MG10 Analog Output Characteristics

Output Terminals	Actual Source	For Use With	Outpu	Connector					
	Impedance	Nominal	Nominal	Max. before clip	Connector				
STEREO OUT [L, R]	75Ω	600Ω Lines +20 dB	+4 dBu (1.228 V)	+24 dBu (12.28 V)	XLR-3-32 *3 Phone jack *5 (Balanced)				
MONITOR OUT [L, R] AUX [FX] SEND	150Ω	10kΩ Lines	+4 dBu (1.228 V)	+20 dBu (7.750 V)	Phone jack *4 (Impedance Balanced)				
PHONES	110Q	40Ω Phones	3 mW + 3 mW	100 mW + 100 mW	Stereo phone jack				

#### MG10XUF Analog Input Characteristics

Input	PAD	GAIN T		d For Use With		Input level				
Jacks	26 dB	Positio	on Impedance	e Nominal	Sensitivity *1	Nominal	Max. before clip	Connector		
MIC/	OFF	+64 d	в		-80 dBu (0.077mV)	-60 dBu (0.775 mV)	-40 dBu (7.75 mV)	Combo jack *2 (Balanced)		
	OFF	+20 d	B 3kΩ	50-600Ω Mics/	-36 dBu (12.3 mV)	-16 dBu (122.8 mV)	+4 dBu (1.228 V)			
LINE 1 – 4		+38 d		Lines	-54 dBu (1.55 mV)	-34 dBu (15.46 mV)	-14 dBu (154.6 mV)			
	ON	-6 dB	3		-10 dBu (245 mV)	+10 dBu (2.451 V)	+30 dBu (24.51 V)			
LINE 5/6, 7/8			10kQ	600Ω	-30 dBu	-10 dBu	+10 dBu	Phone jack *5 RCA Pin (Unbalanced)		
LINE 9/10	-	-			IUKS2	Lines	(24.5 mV)	(245 mV)	(2.45 V)	Phone jack *5 (Unbalanced)
MG10XUF Analog Output Characteristics										
Output	Termir	nals	Actual Source	For Use With		Output level		Connector		
Output Termina			mpedance	Nominal	Nomin	al Max.	before clip	Connector		

STEREO OUT [L, R]	75Ω	600Ω Lines	+4 dBu (1.228 V)	+24 dBu (12.28 V)	XLR-3-32 *3 Phone jack *5 (Balanced)
MONITOR OUT [L, R] FX SEND	150Ω	10kΩ Lines	+4 dBu (1.228 V)	+20 dBu (7.750 V)	Phone jack *4 (Impedance Balanced)
PHONES	110Ω	40Ω Phones	3 mW + 3 mW	100 mW + 100 mW	Stereo phone jack

#### MG06X / MG06 Analog Input Characteristics

Input	Input PAD GA		GAIN Trim Actual Load			Connector		
Jacks	26 dB	Position	Impedance	Nominal	Sensitivity *1	Nominal	Max. before clip	Connector
	OFF	+64 dB	3kΩ	50-600Ω Mics/ Lines	-72 dBu (0.195 mV)	-60 dBu (0.775 mV)	-46 dBu (3.884 mV)	Combo jack *2 (Balanced)
MIC/		+20 dB			-28 dBu (30.9 mV)	-16 dBu (122.8 mV)	-2 dBu (615.6 mV)	
1/L, 2/R	ON	+38 dB			-46 dBu (3.884 mV)	-34 dBu (15.46 mV)	-20 dBu (77.5 mV)	
		-6 dB			-2 dBu (615.6 mV)	+10 dBu (2.451 V)	+24 dBu (12.283 V)	
LINE 3/4, 5/6	-	-	10kΩ	600Ω Lines	-22 dBu (61.56 mV)	-10 dBu (245.1 mV)	+4 dBu (1.228 V)	Phone jack *5 (Unbalanced)

#### MG06X / MG06 Analog Output Characteristics

Output Terminals	Actual Source	For Use With	Outpu	Connector	
Output Terminais	Impedance	Nominal	Nominal	Max. before clip	Connector
STEREO OUT [L, R]	75Ω	10kΩ Lines	+4 dBu (1.228 V)	+18 dBu (6.156 V)	XLR-3-32 *3 Phone jack *4 (Balanced)
PHONES	33Ω	40Ω Phones	2.4 mW + 2.4 mW	24 mW + 24 mW	Stereo phone jack

OdBu is referenced to 0.775Vrms. \*1 Sensitivity is the lowest level that will produce an output of +4dBu (1.228V) or the nominal output level when the unit is set to maximum gain. (All level controls are maximum position.) \*2 t&Sleeve = GND, 2&Ring = COLD \*31 = GND, 2 = HOT, Si = COLD \*4 Tip = HOT, Ring = COLD, Sleeve = GND \*5 Tip = Signal, Sleeve = GND



YAMAHA CORPORATION P.O.BOX1, Hamamatsu Japan

https://www.yamaha.com/2/proaudio/ \*All specifications are subject to change without notice. \*All trademarks and registered trademarks are property of their respective owners.